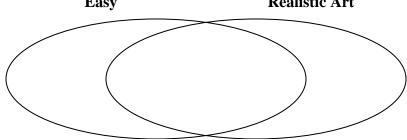
Filling in Venn Diagrams from a Table

Solve each problem.

1) The table below shows the description of several video games. Use the chart to fill in the Venn Diagram.

	DreamRush	Airblaze	Crystal Rain	Farplan	Everplan	Warstar
Difficulty	Hard	Easy	Hard	Easy	Easy	Easy
Art Style	Realistic	Realistic	Realistic	Realistic	Fantasy	Realistic
	Easy Realistic Art					



2) The table below shows the description of several super heroes. Use the chart to fill in the Venn Diagram.

	Sunspot	Protector	Karma	Nightwave	Moon Shadow	Blitz Fire		
Gender	Male	Male	Male	Male	Female	Female		
Has Sidekick	No	Yes	No	No	Yes	Yes		
Male Has Sidekick								



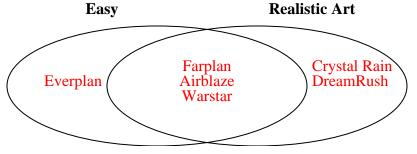
3) The table below shows the attributes of several types of candy. Use the chart to fill in the Venn Diagram.

	Yum-Yums	Ribbles	Fidgies	Banonza	Dubbles	Googlies
Package	Box	Bag	Box	Box	Box	Bag
Flavor	Sugar	Sugar	Sugar	Sugar	Chocolate	Sugar
Box Package				Sugar		

Solve each problem.

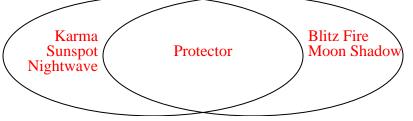
The table below shows the description of several video games. Use the chart to fill in the Venn Diagram.

_		DreamRush	Airblaze	Crystal Rain	Farplan	Everplan	Warstar
	Difficulty	Hard	Easy	Hard	Easy	Easy	Easy
	Art Style	Realistic	Realistic	Realistic	Realistic	Fantasy	Realistic



2) The table below shows the description of several super heroes. Use the chart to fill in the Venn Diagram.

	Sunspot	Protector	Karma	Nightwave	Moon Shadow	Blitz Fire	
Gender	Male	Male	Male	Male	Female	Female	
Has Sidekick	No	Yes	No	No	Yes	Yes	
Male Has Sidekick							



3) The table below shows the attributes of several types of candy. Use the chart to fill in the Venn Diagram.

_	Yum-Yums	Ribbles	Fidgies	Banonza	Dubbles	Googlies
Package	Box	Bag	Box	Box	Box	Bag
Flavor	Sugar	Sugar	Sugar	Sugar	Chocolate	Sugar
-	- Box Packao	ē		Sugar		

